IoT primer

The Internet of Things: Making sense of the next mega-trend



Equity Research

The third wave of the Internet may be the biggest one yet

28 billion reasons to care...

The Internet of Things (IoT) is emerging as the third wave in the development of the Internet. The 1990s' fixed Internet wave connected 1 billion users while the 2000s' mobile wave connected another 2 billion. The IoT has the potential to connect 10X as many (28 billion) "things" to the Internet by 2020, ranging from bracelets to cars.

...and the train is leaving the station

Breakthroughs in the cost of sensors, processing power and bandwidth to connect devices are enabling ubiquitous connections right now. Early simple products like fitness trackers and thermostats are already gaining traction.

Lots of room to participate

Personal lives, workplace productivity and consumption will all change. Plus there will be a string of new businesses, from those that will expand the Internet "pipes", to those that will analyze the reams of data, to those that will make new things we have not even thought of yet.

Benchmarking the future: early adopters

We see five key early verticals of adoption (Wearables, Cars, Homes, Cities, and Industrials) as test cases for what the IoT can achieve. Focus on: new products and sources of revenue and new ways to achieve cost efficiencies that can drive sustainable competitive advantages. Key to watch: privacy and security concerns - a likely source of friction on the path to adoption.

Focus: Enablers, Platforms, & Industrials

The IoT building blocks will come from those that can web-enable devices, provide common platforms on which they can communicate, and develop new applications to capture new users.

Enablers: we see increased share for Wi-Fi, sensors and low-cost microcontrollers.

Platforms: focus on software applications for managing communications between devices, middleware, storage, and data analytics.

Industrials: Home automation is at the forefront of the early product opportunity, while factory

floor optimization may lead the efficiency side.

Simona Jankowski, CFA

(415) 249-7437 simona.jankowski@gs.com Goldman, Sachs & Co.

James Covello

(212) 902-1918 james.covello@gs.com Goldman, Sachs & Co.

Heather Bellini, CFA

(212) 357-7710 heather.bellini@gs.com Goldman. Sachs & Co.

Joe Ritchie

(212) 357-8914 joseph.ritchie@gs.com Goldman, Sachs & Co.

Daniela Costa

+44(20)7774-8354 daniela.costa@gs.com Goldman Sachs International

Goldman Sachs does and seeks to do business with companies covered in its research reports. As a result, investors should be aware that the firm may have a conflict of interest that could affect the objectivity of this report. Investors should consider this report as only a single factor in making their investment decision. For Reg AC certification and other important disclosures, see the Disclosure Appendix, or go to www.gs.com/research/hedge.html. Analysts employed by non-US affiliates are not registered/qualified as research analysts with FINRA in the U.S.

The Goldman Sachs Group, Inc.

The Internet of Things – What is it?

While the first two stages of the Internet's development had profound implications for the technology industry, the implications of the Internet of Things will prove even more far-reaching as by its very nature it is a trend that we believe will reach beyond tech to touch every industry, from healthcare to retail to oil and gas exploration and homebuilding.

What is IoT? The Internet of Things connects devices such as everyday consumer objects and industrial equipment onto the network, enabling information gathering and management of these devices via software to increase efficiency, enable new services, or achieve other health, safety, or environmental benefits. The term was first proposed by Kevin Ashton, a British technologist, in 1999 when he was at MIT.

Just as the first two waves of the Internet era led to profound changes in the economy, the Internet of Things will create new winners and leave in its wake a host of losers based on companies' abilities to adapt to a world where things are connected. With this report, we attempt to take an overly broad topic and to help understand the core verticals and technologies that will be among the first to be disrupted.

Making S-E-N-S-E of the technology

IoT will rearrange the tech landscape, again. IoT has key attributes that distinguish it from the "regular" Internet, as captured by our S-E-N-S-E framework: Sensing, Efficient, Networked, Specialized, Everywhere. These attributes may tilt the direction of technology development and adoption, with significant implications for Tech companies – much like the transition from the fixed to the mobile Internet shifted the center of gravity from Intel to Qualcomm or from Dell to Apple.

Exhibit 1: Making S-E-N-S-E of the Internet of Things

Key attributes of the IoT and how it differs from the "regular" Internet

Hope and challenge:
The IoT connects
stuff, not just people,
leading to greater
fragmentation of
software and
hardware amidst an
explosion of data

S-E-N-S-E	What the Internet of Things does	How it differs from the Internet
S ensing	Leverages sensors attached to things (e.g. temperature, pressure, acceleration)	More data is generated by things with sensors than by people
Efficient	Adds intelligence to manual processes (e.g. reduce power usage on hot days)	Extends the Internet's productivity gains to things, not just people
Networked	Connects objects to the network (e.g. thermostats, cars, watches)	Some of the intelligence shifts from the cloud to the network's edge ("fog" computing)
S pecialized	Customizes technology and process to specific verticals (e.g. healthcare, retail, oil)	Unlike the broad horizontal reach of PCs and smartphones, the IoT is very fragmented
Everywhere	Deployed pervasively (e.g. on the human body, in cars, homes, cities, factories)	Ubiquitous presence, resulting in an order of magnitude more devices and even greater security concerns

Source: Goldman Sachs Global Investment Research.

Key verticals of adoption

By definition, the Internet of Things has enormous breadth that can be difficult to get one's arms around. In our view, it can be broken up into five key verticals of adoption: **Connected Wearable Devices, Connected Cars, Connected Homes, Connected Cities**, and the **Industrial Internet**.

Industrial Internet Connected Cities Connected Homes **Transportation** Connected Cars Wearables Oil & Gas Healthcare

Exhibit 2: The IoT landscape

Source: Goldman Sachs Global Investment Research.

What is driving the momentum we are seeing today?

Why now? Enablers of the IoT

A number of significant technology changes have come together to enable the rise of the IoT. These include the following.

Key obstacles are gone: the cost of connectivity has declined at the same time that new ways to analyze mountains of data have developed

- Cheap sensors Sensor prices have dropped to an average 60 cents from \$1.30 in the past 10 years.
- Cheap bandwidth The cost of bandwidth has also declined precipitously, by a factor of nearly 40X over the past 10 years.
- Cheap processing Similarly, processing costs have declined by nearly 60X over the past 10 years, enabling more devices to be not just connected, but smart enough to know what to do with all the new data they are generating or receiving.
- Smartphones Smartphones are now becoming the personal gateway to the IoT, serving as a remote control or hub for the connected home, connected car, or the health and fitness devices consumers are increasingly starting to wear.
- **Ubiquitous wireless coverage** With Wi-Fi coverage now ubiquitous, wireless connectivity is available for free or at a very low cost, given Wi-Fi utilizes unlicensed spectrum and thus does not require monthly access fees to a carrier.
- **Big data** As the IoT will by definition generate voluminous amounts of unstructured data, the availability of big data analytics is a key enabler.
- IPv6 Most networking equipment now supports IPv6, the newest version of the Internet Protocol (IP) standard that is intended to replace IPv4. IPv4 supports 32-bit addresses, which translates to about 4.3 billion addresses a number that has become largely exhausted by all the connected devices globally. In contrast, IPv6 can support 128-bit addresses, translating to approximately 3.4 x 10³⁸ addresses an almost limitless number that can amply handle all conceivable IoT devices.

The IoT value proposition – a driver of new product cycles and another leg of cost efficiencies

- Revenue generation Companies are focused on the IoT as a driver of incremental revenue streams based on new products
 and services. For example, since the beginning of the year AT&T has introduced a Connected Car service in partnership
 with a number of automobile manufacturers, including Audi, GM, Tesla and Volvo, which offer high-speed 3G or 4G
 connections for a monthly subscription fee of \$10. By the end of 2014, 30 of GM's 2015 vehicle models will have LTE
 support, enabling vehicles to act as a Wi-Fi hotspot with connectivity for up to 7 devices, as well as access to OnStar for
 remote vehicle access, diagnostics and emergency service.
- <u>Case study: Verizon</u> saves 55 million kWh of electricity through IoT application
- **Productivity and cost savings** Businesses are also embracing the IoT to improve productivity and save costs, such as capex, labor, and energy. For example, Verizon is saving more than 55 million kWh annually across 24 data centers by deploying hundreds of sensors and control points throughout the data center, connected wirelessly. The result is a reduction of 66 million pounds of greenhouse gases per year.

Focus on: Pipes, Apps, and Things

Standards in motion:
Companies are
already gathering in
competing alliances
to set IoT standards
such as the Industrial
Internet Consortium
(IIC) founded by
AT&T, Cisco, GE, Intel
and IBM

The pipes: building the infrastructure to connect the world's devices

Before there could be 300 million cars in the USA, there was a program to build the interstate highway system. Without highways, traffic jams would be too big, and folks would still be travelling by train. The same holds true for the IoT today. And its interstate highway system is less likely to fall out of an ambitious government-sponsored plan than it is from a network of private enterprises already well underway. Expanding the telecom, cable, and satellite pipelines that carry traffic through broader Wi-Fi networks is a critical part. But also providing devices with the sensor, memory chips and software necessary to communicate with the pipes is key.

The apps: developing the software platforms that will unlock the torrent of data

Riding on this super-charged network of "pipes" will be a wave of data that can be used:

- to make lives easier (think: turn on your heat before you get home),
- <u>drive efficiency</u> (think: turn on your washing machine when electricity usage and prices fall in the middle of the night), and
- help us <u>anticipate things</u> without a trip to a specialist (think: full-body health monitors or car engine diagnostics).

But before this can be accomplished, we need to establish common software standards, build reliable platforms (think iOS or Android) that others can build from, and develop sophisticated software that can analyze more data than has ever been analyzed (think Big Data) to fully realize the potential of the IoT.

Security in focus:
A study by HP found
70% of the most
commonly used IoT
devices contain
security
vulnerabilities.

The things: identifying where connectivity legitimately adds value and is not merely intrusive

One of the biggest stumbling blocks to IoT development is likely to be concerns about privacy and security. ("OK, I now come home to a warm house, but did I just compromise my credit card and provide people with knowledge of my whereabouts to achieve that?") Finding the "things" that will genuinely make our lives better, save us money, conserve natural resources, or drive better efficiencies will be critical to the IoT realizing its full potential. Expect fits and starts just as we saw in the fixed-line Internet (remember walled gardens?) and the mobile Internet waves (think: games). But we identify key areas right now where "things" are becoming connected:

- Building and home automation addressing HVAC, security, lighting, entertainment, appliances, and assisted living
- Manufacturing applications that monitor machinery, connect factories and optimize supply chains
- Resources such as smart electricity grids and electric vehicle infrastructure.

Enablers: framing the IoT opportunity

The Communications Technology and Semiconductors industries are at the center of enabling IoT devices. CommTech companies will connect the smartphones, tablets, cellular networks, and Wi-Fi networks that are central to allowing so many devices to communicate with each other. Semiconductor companies will supply an array of sensors and chips that allow devices to collect data, understand images and motion, process the information and communicate seamlessly.

CommTech Impact: from Wi-Fi to the "Fog"

CommTech touches so many things across the Internet but we expect to see the most profound impact from the sector on the IoT across three areas: Wi-Fi, cellular, and "Fog" computing.

- **Wi-Fi**. The IoT will require primarily wireless communications. As a result, we expect Wi-Fi to be the key communications standard for IoT, much like DSL/Ethernet was for the fixed Internet and 3G/4G for the mobile Internet.
- **Cellular.** In an IoT world, no device will be left off the network. Cellular connections will be needed for hard to reach or mobile objects (e.g., cars or even health wristbands).
- The "Fog": Much has been written about "cloud" computing where data is stored outside of your local device, often on servers in large data centers sometimes thousands of miles from where the data was generated. But in the age of the IoT, we expect more of the network intelligence to reside closer to the source: what technologists call the network edge or the "fog". Look for the rise of fog computing architectures, as most data will be too noisy or latency-sensitive (think: it needs to get there and back super-fast) or expensive to be carried all the way back to the cloud.

Semis Impact: the age of sensors and more

Semiconductors are found in the most mundane devices nowadays from children's toys to bottle openers. In the age of the IoT, look for an even greater proliferation as devices rely on an increasing number of chips working in tandem to collect, process and communicate data. We see the biggest growth in sensors and low-cost microcontrollers.

- Sensors. Sensors have outgrown other semiconductor units by five percentage points over the last two years, and we expect that trend to continue as they proliferate. IoT devices lean heavily on image, motion, touch and environment sensors, along with so-called sensor hubs to manage the sensor traffic and reduce the workload on the central processor to save battery life.
- **Connectivity.** Just as with CommTech, connectivity will drive the use of semiconductors to manage the communications, driven by Wi-Fi, Bluetooth, ZigBee, NFC, and other IoT standards.
- **Cheap brains**: More devices will use microcontrollers or low-cost microprocessors given their lower price points and power requirements relative to traditional semiconductor architecture.

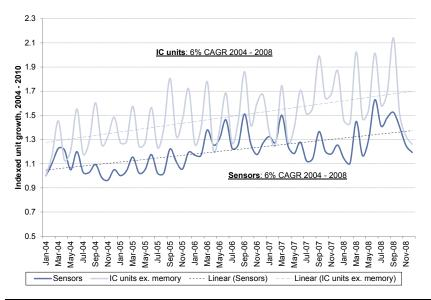
Chips proliferate:
A single device can contain multiple sensors along with chips for processing, connectivity and power management.

Enablers: framing the IoT opportunity (cont.)

Two of the key enablers of the IoT are a drop in the cost of sensors and the proliferation of cheap processing. Sales of both sensors and microcontrollers – low cost chips that act as the brains of the devices – are growing faster than the overall semiconductor market.

Exhibit 3: Sensor growth outstripped the overall semiconductor market from 2011-2013 (5% CAGR vs. semis at 0%)

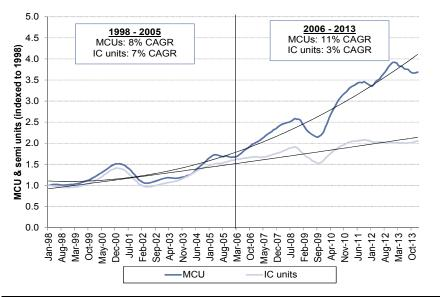
Indexed IC units and sensor units to January 2011



Source: SIA, Goldman Sachs Global Investment Research.

Exhibit 4: Microcontroller growth has significantly outpaced the semiconductor market

Market size and unit CAGR



Source: SIA, Goldman Sachs Global Investment Research.

Platforms: the role of software across the IoT

Software is a big slice IDC estimates that 1/5th of the money spent on IoT will go towards software

With every connected device (remember, market research firm IDC forecasts 28 billion of them by 2020) there will be software to enable it to communicate with other devices and central databases gathering data to make our lives more efficient. But the software for the IoT will be different from the software on our desktops, tablets, or even our smartphones. The first wave of the Internet (fixed line) brought with it common software applications like Microsoft Windows and Google. The second wave of the Internet transitioned to mobile software where Apple's iOS and Google's Android systems provided standards that enabled large number of devices to easily communicate. The third wave – the IoT – will also require the development of standards to allow heterogeneous IoT devices to communicate and leverage common software applications. On the enterprise side, setting of standards will be a drawn-out process over the next decade, particularly with competing consortiums. On the consumer side, the IoT has already begun to see de facto standards emerge as defined by mobile titans attempting to link and leverage their large installed bases.

Enterprise software: from data flow to analytics

Much like some of the task-specific devices they will help enable, we believe the most successful enterprise IoT software vendors initially will target small sub-sectors or specific verticals where they can dominate rather than attempt to offer a one-stop shop solution. Alternatively they might seek to master a particular stage of the machine-to-machine (M2M) data flow process, such as:

- managing the communication with connected devices/sensors;
- providing middleware for integration to data repositories;
- · storing and securing the data; and
- analyzing and visualizing the data.

Consumer software: a platform-centric approach that favors the mobile leaders from the 2nd wave

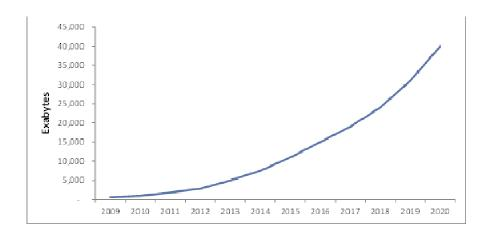
In the consumer world, it looks to us that the same mobile leaders that came to dominate the second wave of the Internet are best positioned to provide the platform-centric worlds that the IoT will likely need. As standards (intentional or unintentional) come into place, we expect the pace of innovation to accelerate. New functionality will be enabled by communications compatibility allowing third party hardware and software providers to layer innovation onto common platforms (like Instagram on an iPhone). As a result, look for two classes of software to develop:

- The platforms. Standard bearers that will lay the software foundation for others (think: iOS, Android, and others). These platform providers are also likely to seek to dominate the "smarter" device categories where the opportunity is largest.
- The long tail. Some of the "things" in the IoT will be smarter than others and look for a myriad of third-party providers to develop them software that powers and analyzes the long tail of devices and sensors that are "less smart."

Platforms: the role of software across the IoT (cont.)

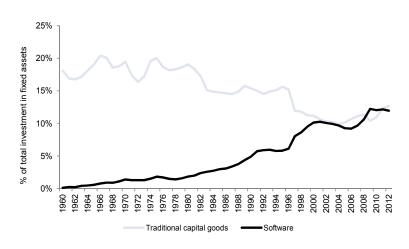
A key enabler of the IoT is the emergence of Big Data technologies for analytics that enable enterprises to glean insights from significantly larger data sets at less than 1/10th of the cost of traditional database technology. As the amount of data collected by connected devices swells, we expect increased investment in analytical platforms and visualization technologies that will allow business managers to make sense of the information and react to it.

Exhibit 5: Worldwide data growth projections



Source: IDC "The Digital Universe" December 2012.

Exhibit 6: Investment in software is on the rise, signaling a shift away from hardware



Source: BEA, Goldman Sachs Global Investment Research.

Industrials: a wide open opportunity seeking attractive early-stage verticals

The global industrial sector is poised to undergo a fundamental structural change akin to the industrial revolution as we usher in the IoT. Equipment is becoming more digitized and more connected, establishing networks between machines, humans, and the Internet, leading to the creation of new ecosystems that enable higher productivity, better energy efficiency, and higher profitability. While we are still in the nascent stages of adoption, we believe the IoT opportunity for Industrials could amount to \$2 trillion by 2020. The IoT has the potential to impact everything from new product opportunities, to shop floor optimization, to factory worker efficiency gains that will power top-line and bottom-line gains.

Case study: NCR incorporates sensors into its ATMs and point-of-sale devices and monitors the data to help predict when certain parts are likely to need replacement.

Rethinking business models as stuff becomes software-centric even as everything is "hardware"

With several infrastructure booms coming to an end, industrials companies are looking for the next source of growth and shifting from sales of pure "hardware" to software. Traditionally, we think of hardware as a computer device, but in the IoT world, everything becomes a computer device as software capability is added in. As a result, fixed investment growth is increasingly moving towards software as opposed to traditional capital goods equipment, creating new business models that more seamlessly integrate hardware and software offerings, which support better recurring revenue streams and greater customer stickiness.

Specifically, we expect IoT to impact three main verticals within industrials in the short term:

- 1. Building Automation
- 2. Manufacturing
- 3. Resources

Connected cars and connected cities also will overlap a number of other sectors. Overall, we believe the IoT will improve energy efficiency, remote monitoring and control of physical assets, and productivity through applications as diverse as home security to condition monitoring on the factory floor.

Home automation at forefront

We expect home automation to be at the vanguard of IoT adoption given homes account for more than 30% of electricity usage, have natural overlap with consumer-oriented devices (e.g., smartphones), and ample room to further digitize. While the concept of "smart homes" has existed since the 1960s, the house remains one of the few elements in our lives still governed by physical/analog solutions. To this end, the Consumer Electronics Association estimates only 10% of new homes in the United States have home automation currently. However, as the base of smartphone users grows significantly (1.9bn today to 4.0bn in 2016, as estimated by the Goldman Sachs CommTech team), coupled with increasing digitization within the home, we see home energy efficiency, home comfort, and security as key areas of focus for industrials.

Industrials: a wide open opportunity seeking attractive early-stage verticals (cont.)

The potential for the IoT to impact efficiency across a wide range of sub-sectors is enormous. Home automation is an early area of adoption because of the potential to reduce energy costs, improve security and increase comfort.

Exhibit 7: Energy efficiency, home comfort and security will be key areas of Industrial focus

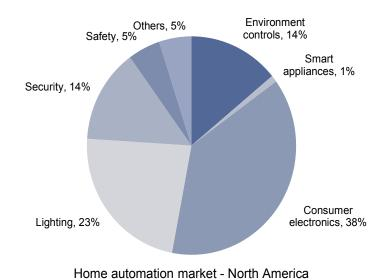
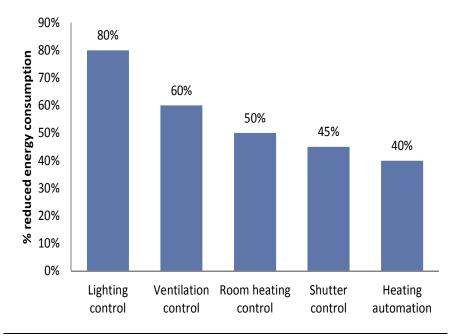


Exhibit 8: IoT can help reduce home energy consumption by over 40% in various applications



Source: ABB, Goldman Sachs Global Investment Research

Source: Goldman Sachs Global Investment Research.

Disclosure Appendix

Reg AC

We, Simona Jankowski, CFA, James Covello, Heather Bellini, CFA, Joe Ritchie and Daniela Costa, hereby certify that all of the views expressed in this report accurately reflect our personal views about the subject company or companies and its or their securities. We also certify that no part of our compensation was, is or will be, directly or indirectly, related to the specific recommendations or views expressed in this report.

Investment Profile

The Goldman Sachs Investment Profile provides investment context for a security by comparing key attributes of that security to its peer group and market. The four key attributes depicted are: growth, returns, multiple and volatility. Growth, returns and multiple are indexed based on composites of several methodologies to determine the stocks percentile ranking within the region's coverage universe.

The precise calculation of each metric may vary depending on the fiscal year, industry and region but the standard approach is as follows:

Growth is a composite of next year's estimate over current year's estimate, e.g. EPS, EBITDA, Revenue. **Return** is a year one prospective aggregate of various return on capital measures, e.g. CROCI, ROACE, and ROE. **Multiple** is a composite of one-year forward valuation ratios, e.g. P/E, dividend yield, EV/FCF, EV/EBITDA, EV/DACF, Price/Book. **Volatility** is measured as trailing twelve-month volatility adjusted for dividends.

Quantum

Quantum is Goldman Sachs' proprietary database providing access to detailed financial statement histories, forecasts and ratios. It can be used for in-depth analysis of a single company, or to make comparisons between companies in different sectors and markets.

GS SUSTAIN

GS SUSTAIN is a global investment strategy aimed at long-term, long-only performance with a low turnover of ideas. The GS SUSTAIN focus list includes leaders our analysis shows to be well positioned to deliver long term outperformance through sustained competitive advantage and superior returns on capital relative to their global industry peers. Leaders are identified based on quantifiable analysis of three aspects of corporate performance: cash return on cash invested, industry positioning and management quality (the effectiveness of companies' management of the environmental, social and governance issues facing their industry).

Disclosures

Coverage group(s) of stocks by primary analyst(s)

Simona Jankowski, CFA: America-Communications Technology. James Covello: America-Semi Device, America-Semiconductor Capital Equipment. Heather Bellini, CFA: America-Software. Joe Ritchie: America-Capital Goods: Multi-Industry. Daniela Costa: Europe-Machinery & Elec Equip.

America-Capital Goods: Multi-Industry: 3M Company, Colfax Corp., Dover Corp., Eaton Corporation Plc., Emerson Electric Co., Flowserve Corp., General Electric Co., Graco Inc., HD Supply Holdings, Inc., Honeywell International Inc., Illinois Tool Works, Ingersoll-Rand PLC, ITT Corp., Parker Hannifin Corp., Pentair, Ltd., Rockwell Automation, Inc., Roper Industries, Inc., W.W. Grainger Inc.

America-Communications Technology: ADTRAN, Inc., Aerohive Networks, Inc., Aruba Networks, Inc., BlackBerry Limited, BlackBerry Limited, Broadsoft, Inc., Brocade Communications Systems, Calix, Inc., Ciena Corp., Cisco Systems, Inc., Corning Inc., Cyan, Inc., F5 Networks, Inc., Finisar Corp., Garmin Ltd., Gigamon Inc., Infinera Corp., Infoblox Inc., JDS Uniphase Corp, Juniper Networks, Inc., Motorola Solutions Inc., Netgear, Inc., Polycom, Inc., QUALCOMM, Inc., Riverbed Technology, Inc., Ruckus Wireless, Inc., Silver Spring Networks, Inc..

America-Semi Device: Advanced Micro Devices, Inc., Altera Corp., Analog Devices, Inc., Atmel Corporation, Avago Technologies Ltd, Broadcom Corporation, Freescale Semiconductor Ltd., Intel Corp., International Rectifier Corp., InvenSense, Inc., Linear Technology Corp., Marvell Technology Group Ltd., Maxim Integrated Products, Microchip Technology Inc., Micron Technology Inc., Microsemi Corp., NXP Semiconductors N.V., ON Semiconductor Corp., SanDisk Corporation, Semtech Corporation, Texas Instruments Inc., XILINX Corp..

America-Semiconductor Capital Equipment: Advanced Energy Industries, Inc., Applied Materials, Inc., KLA-Tencor, Lam Research Corp., MKS Instruments, Inc., SunEdison Semiconductor Limited, Teradyne, Inc.,

America-Software: Adobe Systems Inc., Akamai Technologies, Inc., Autodesk Inc., Citrix Systems Inc., Facebook, Inc., Google Inc., Jive Software, Inc., Microsoft Corp., MobileIron, Inc., Oracle Corp., Red Hat, Inc., Rovi Corp., Sabre Corporation, salesforce.com, Inc., Splunk, Inc., Tivo Inc., VMware, Inc., Workday, Inc..

Europe-Machinery & Elec Equip: ABB Ltd, Alfa Laval, Alstom, Assa Abloy B, Atlas Copco, Fincantieri SpA, FLSmidth & Co. A/S, Geberit Holdings, KONE Corporation, Legrand, Metso OYJ, Nexans, Outotec, Philips Electronics, Prysmian, Schindler Holding AG, Schneider Electric, Siemens AG, SKF, Wartsila (B).

Distribution of ratings/investment banking relationships

Goldman Sachs Investment Research global coverage universe

Rating Distribution			Investment Banking Relationships			
Buy	Hold	Sell	Buy	Hold	Sell	

Global	32%	54%	14%	42%	36%	30%
Global	3Z70	54 %	1470	4270	30%	30%

As of July 1, 2014, Goldman Sachs Global Investment Research had investment ratings on 3,697 equity securities. Goldman Sachs assigns stocks as Buys and Sells on various regional Investment Lists; stocks not so assigned are deemed Neutral. Such assignments equate to Buy, Hold and Sell for the purposes of the above disclosure required by NASD/NYSE rules. See 'Ratings, Coverage groups and views and related definitions' below.

Regulatory disclosures

Disclosures required by United States laws and regulations

See company-specific regulatory disclosures above for any of the following disclosures required as to companies referred to in this report: manager or co-manager in a pending transaction; 1% or other ownership; compensation for certain services; types of client relationships; managed/co-managed public offerings in prior periods; directorships; for equity securities, market making and/or specialist role. Goldman Sachs usually makes a market in fixed income securities of issuers discussed in this report and usually deals as a principal in these securities.

The following are additional required disclosures: **Ownership and material conflicts of interest:** Goldman Sachs policy prohibits its analysts, professionals reporting to analysts and members of their households from owning securities of any company in the analyst's area of coverage. **Analyst compensation:** Analysts are paid in part based on the profitability of Goldman Sachs, which includes investment banking revenues. **Analyst as officer or director:** Goldman Sachs policy prohibits its analysts, persons reporting to analysts or members of their households from serving as an officer, director, advisory board member or employee of any company in the analyst's area of coverage. **Non-U.S. Analysts:** Non-U.S. analysts may not be associated persons of Goldman, Sachs & Co. and therefore may not be subject to NASD Rule 2711/NYSE Rules 472 restrictions on communications with subject company, public appearances and trading securities held by the analysts.

Distribution of ratings: See the distribution of ratings disclosure above. **Price chart:** See the price chart, with changes of ratings and price targets in prior periods, above, or, if electronic format or if with respect to multiple companies which are the subject of this report, on the Goldman Sachs website at http://www.gs.com/research/hedge.html.

Additional disclosures required under the laws and regulations of jurisdictions other than the United States

The following disclosures are those required by the jurisdiction indicated, except to the extent already made above pursuant to United States laws and regulations. Australia: Goldman Sachs Australia Pty Ltd and its affiliates are not authorised deposit-taking institutions (as that term is defined in the Banking Act 1959 (Cth)) in Australia and do not provide banking services, nor carry on a banking business, in Australia. This research, and any access to it, is intended only for "wholesale clients" within the meaning of the Australian Corporations Act, unless otherwise agreed by Goldman Sachs. In producing research reports, members of the Global Investment Research Division of Goldman Sachs Australia may attend site visits and other meetings hosted by the issuers the subject of its research reports. In some instances the costs of such site visits or meetings may be met in part or in whole by the issuers concerned if Goldman Sachs Australia considers it is appropriate and reasonable in the specific circumstances relating to the site visit or meeting. Brazil: Disclosure information in relation to CVM Instruction 483 is available at http://www.gs.com/worldwide/brazil/area/gir/index.html. Where applicable, the Brazil-registered analyst primarily responsible for the content of this research report, as defined in Article 16 of CVM Instruction 483, is the first author named at the beginning of this report, unless indicated otherwise at the end of the text. Canada: Goldman Sachs Canada Inc. is an affiliate of The Goldman Sachs Group Inc. and therefore is included in the company specific disclosures relating to Goldman Sachs (as defined above). Goldman Sachs Canada Inc. has approved of, and agreed to take responsibility for, this research report in Canada if and to the extent that Goldman Sachs Canada Inc. disseminates this research report to its clients. Hong Kong: Further information on the securities of covered companies referred to in this research may be obtained on request from Goldman Sachs (Asia) L.L.C. India: Further information on the subject company or companies referred to in this research may be obtained from Goldman Sachs (India) Securities Private Limited. Japan: See below. Korea: Further information on the subject company or companies referred to in this research may be obtained from Goldman Sachs (Asia) L.L.C., Seoul Branch. New Zealand: Goldman Sachs New Zealand Limited and its affiliates are neither "registered banks" nor "deposit takers" (as defined in the Reserve Bank of New Zealand Act 1989) in New Zealand. This research, and any access to it, is intended for "wholesale clients" (as defined in the Financial Advisers Act 2008) unless otherwise agreed by Goldman Sachs. Russia: Research reports distributed in the Russian Federation are not advertising as defined in the Russian legislation, but are information and analysis not having product promotion as their main purpose and do not provide appraisal within the meaning of the Russian legislation on appraisal activity. Singapore: Further information on the covered companies referred to in this research may be obtained from Goldman Sachs (Singapore) Pte. (Company Number: 198602165W). Taiwan: This material is for reference only and must not be reprinted without permission. Investors should carefully consider their own investment risk. Investment results are the responsibility of the individual investor. United Kingdom: Persons who would be categorized as retail clients in the United Kingdom, as such term is defined in the rules of the Financial Conduct Authority, should read this research in conjunction with prior Goldman Sachs research on the covered companies referred to herein and should refer to the risk warnings that have been sent to them by Goldman Sachs International. A copy of these risks warnings, and a glossary of certain financial terms used in this report, are available from Goldman Sachs International on request.

European Union: Disclosure information in relation to Article 4 (1) (d) and Article 6 (2) of the European Commission Directive 2003/126/EC is available at http://www.gs.com/disclosures/europeanpolicy.html which states the European Policy for Managing Conflicts of Interest in Connection with Investment Research.

Japan: Goldman Sachs Japan Co., Ltd. is a Financial Instrument Dealer registered with the Kanto Financial Bureau under registration number Kinsho 69, and a member of Japan Securities Dealers Association, Financial Futures Association of Japan and Type II Financial Instruments Firms Association. Sales and purchase of equities are subject to commission pre-determined with clients plus consumption tax. See company-specific disclosures as to any applicable disclosures required by Japanese stock exchanges, the Japanese Securities Dealers Association or the Japanese Securities Finance Company.

Ratings, coverage groups and views and related definitions

Buy (B), Neutral (N), Sell (S) -Analysts recommend stocks as Buys or Sells for inclusion on various regional Investment Lists. Being assigned a Buy or Sell on an Investment List is determined by a stock's return potential relative to its coverage group as described below. Any stock not assigned as a Buy or a Sell on an Investment List is deemed Neutral. Each regional Investment Review Committee manages various regional Investment Lists to a global guideline of 25%-35% of stocks as Buy and 10%-15% of stocks as Sell; however, the distribution of Buys and Sells in any particular coverage group may vary as determined by the regional Investment Review Committee. Regional Conviction Buy and Sell lists represent investment recommendations focused on either the size of the potential return or the likelihood of the realization of the return.

Return potential represents the price differential between the current share price and the price target expected during the time horizon associated with the price target. Price targets are required for all covered stocks. The return potential, price target and associated time horizon are stated in each report adding or reiterating an Investment List membership.

Coverage groups and views: A list of all stocks in each coverage group is available by primary analyst, stock and coverage group at http://www.gs.com/research/hedge.html. The analyst assigns one of the following coverage views which represents the analyst's investment outlook on the coverage group relative to the group's historical fundamentals and/or valuation. Attractive (A). The investment outlook over the following 12 months is favorable relative to the coverage group's historical fundamentals and/or valuation. Neutral (N). The investment outlook over the following 12 months is unfavorable relative to the coverage group's historical fundamentals and/or valuation. Cautious (C). The investment outlook over the following 12 months is unfavorable relative to the coverage group's historical fundamentals and/or valuation.

Not Rated (NR). The investment rating and target price have been removed pursuant to Goldman Sachs policy when Goldman Sachs is acting in an advisory capacity in a merger or strategic transaction involving this company and in certain other circumstances. Rating Suspended (RS). Goldman Sachs Research has suspended the investment rating and price target for this stock, because there is not a sufficient fundamental basis for determining, or there are legal, regulatory or policy constraints around publishing, an investment rating or target. The previous investment rating and price target, if any, are no longer in effect for this stock and should not be relied upon. Coverage Suspended (CS). Goldman Sachs has suspended coverage of this company. Not Covered (NC). Goldman Sachs does not cover this company. Not Available or Not Applicable (NA). The information is not available for display or is not applicable. Not Meaningful (NM). The information is not meaningful and is therefore excluded.

Global product; distributing entities

The Global Investment Research Division of Goldman Sachs produces and distributes research products for clients of Goldman Sachs on a global basis. Analysts based in Goldman Sachs offices around the world produce equity research on industries and companies, and research on macroeconomics, currencies, commodities and portfolio strategy. This research is disseminated in Australia by Goldman Sachs Australia Pty Ltd (ABN 21 006 797 897); in Brazil by Goldman Sachs do Brasil Corretora de Títulos e Valores Mobiliários S.A.; in Canada by either Goldman Sachs Canada Inc. or Goldman, Sachs & Co.; in Hong Kong by Goldman Sachs (Asia) L.L.C.; in India by Goldman Sachs (India) Securities Private Ltd.; in Japan by Goldman Sachs Japan Co., Ltd.; in the Republic of Korea by Goldman Sachs (Asia) L.L.C., Seoul Branch; in New Zealand by Goldman Sachs New Zealand Limited; in Russia by OOO Goldman Sachs; in Singapore by Goldman Sachs (Singapore) Pte. (Company Number: 198602165W); and in the United States of America by Goldman, Sachs & Co. Goldman Sachs International has approved this research in connection with its distribution in the United Kingdom and European Union.

European Union: Goldman Sachs International authorised by the Prudential Regulation Authority and regulated by the Financial Conduct Authority and the Prudential Regulation Authority, has approved this research in connection with its distribution in the European Union and United Kingdom; Goldman Sachs AG and Goldman Sachs International Zweigniederlassung Frankfurt, regulated by the Bundesanstalt für Finanzdienstleistungsaufsicht, may also distribute research in Germany.

General disclosures

This research is for our clients only. Other than disclosures relating to Goldman Sachs, this research is based on current public information that we consider reliable, but we do not represent it is accurate or complete, and it should not be relied on as such. We seek to update our research as appropriate, but various regulations may prevent us from doing so. Other than certain industry reports published on a periodic basis, the large majority of reports are published at irregular intervals as appropriate in the analyst's judgment.

Goldman Sachs conducts a global full-service, integrated investment banking, investment management, and brokerage business. We have investment banking and other business relationships with a substantial percentage of the companies covered by our Global Investment Research Division. Goldman, Sachs & Co., the United States broker dealer, is a member of SIPC (http://www.sipc.org).

Our salespeople, traders, and other professionals may provide oral or written market commentary or trading strategies to our clients and our proprietary trading desks that reflect opinions that are contrary to the opinions expressed in this research. Our asset management area, our proprietary trading desks and investing businesses may make investment decisions that are inconsistent with the recommendations or views expressed in this research.

The analysts named in this report may have from time to time discussed with our clients, including Goldman Sachs salespersons and traders, or may discuss in this report, trading strategies that reference catalysts or events that may have a near-term impact on the market price of the equity securities discussed in this report, which impact may be directionally counter to the analyst's published price target expectations for such stocks. Any such trading strategies are distinct from and do not affect the analyst's fundamental equity rating for such stocks, which rating reflects a stock's return potential relative to its coverage group as described herein.

We and our affiliates, officers, directors, and employees, excluding equity and credit analysts, will from time to time have long or short positions in, act as principal in, and buy or sell, the securities or derivatives, if any, referred to in this research.

The views attributed to third party presenters at Goldman Sachs arranged conferences, including individuals from other parts of Goldman Sachs, do not necessarily reflect those of Global Investment Research and are not an official view of Goldman Sachs.

Any third party referenced herein, including any salespeople, traders and other professionals or members of their household, may have positions in the products mentioned that are inconsistent with the views expressed by analysts named in this report.

This research is not an offer to sell or the solicitation of an offer to buy any security in any jurisdiction where such an offer or solicitation would be illegal. It does not constitute a personal recommendation or take into account the particular investment objectives, financial situations, or needs of individual clients. Clients should consider whether any advice or recommendation in this research is suitable for their particular circumstances and, if appropriate, seek professional advice, including tax advice. The price and value of investments referred to in this research and the income from them may fluctuate. Past performance is not a guide to future performance, future returns are not guaranteed, and a loss of original capital may occur. Fluctuations in exchange rates could have adverse effects on the value or price of, or income derived from, certain investments.

Certain transactions, including those involving futures, options, and other derivatives, give rise to substantial risk and are not suitable for all investors. Investors should review current options disclosure documents which are available from Goldman Sachs sales representatives or at http://www.theocc.com/about/publications/character-risks.jsp. Transaction costs may be significant in option strategies calling for multiple purchase and sales of options such as spreads. Supporting documentation will be supplied upon request.

All research reports are disseminated and available to all clients simultaneously through electronic publication to our internal client websites. Not all research content is redistributed to our clients or available to third-party aggregators, nor is Goldman Sachs responsible for the redistribution of our research by third party aggregators. For research, models or other data available on a particular security, please contact your sales representative or go to http://360.gs.com.

Disclosure information is also available at http://www.gs.com/research/hedge.html or from Research Compliance, 200 West Street, New York, NY 10282.

© 2014 Goldman Sachs.

No part of this material may be (i) copied, photocopied or duplicated in any form by any means or (ii) redistributed without the prior written consent of The Goldman Sachs Group, Inc.